





TECHNOLOGY

MOUNTAINEERING

ALPINE APPROACH

HIKING

MOUNTAIN

TECH APPROACH



The journey is the reward.

Near to the rocks.

Hiking fast forward.

Train on and off the trail.



Next to the chalk bag.

KIDS

ALPINE SOCKS





Our next generation

For those with the

mountains in their hearts

Blister-free starts here.

THE ALPINE FIT 100% BLISTER-FREE

01



Customizable Fit technologies allow you to tailor your fit to the unique shape of your foot – giving you all-day support to accommodate the range of movements necessary for any adventure in the mountains.





ERGONOMICS IN ACTION

State-of-the-art ergonomic technologies help to effectively wrap and support the foot in order to gain the best sporting performance.



Heel containment guarantees a combination of flexibility, ankle support and precise fit to prevent the formation of blisters.



TECHNOLOGY



3D LACING

3D Lacing divides the lacing system into three individually adjustable sections (forefoot, midfoot, cuff). This allows you to fine-tune and customize your fit and find balance between comfort and performance.



3F

The trademark SALEWA 3F System connects the instep area of the shoe with the sole and heel; ensuring flexibility, support and the correct fit where it's needed.



3F TOTAL SYSTEM

The 3F Total System provides additional support to your foot by connecting the 3F System to your shoe's lacing area. This connection ensures optimal comfort, stability and increases foot control where needed.



ADAPTIVE FOAM

Adaptive memory foam closes all gaps between your heel and your shoe to provide a snug fit and support the ankle and lower foot.



ADAPTIVE EYELETS

The Adaptive Eyelets work with the 3F Total System to increase the overall wrapping fit and comfort of the midfoot.



ANATOMICAL CUFF

The Anatomical Cuff increases the ankle's rear range of motion and comfort during descents, thanks to a curved shape that follows the plantar flexion of the ankle.



CLIMBING LACING

Climbing Lacing offers accurate adjustment in the toe-area of your shoe, giving you more support and performance when tackling technical terrain.



EXA SHELL

The EXA Shell grid structure wraps around your upper foot, providing you with a precise fit and perfect front-foot balance. The shell also minimizes abrasion of the upper material.



MULTI FIT FOOTBED

Climbing Lacing offers accurate adjustment in the toe-area of your shoe, giving you more support and performance when tackling technical terrain.



MULTI FIT FOOTBED +

The innovative multi-layer MFF+ allows for more customization on the forefoot by using two interchangeable layers to accommodate a greater range of foot shapes and sizes.



MOTION GUIDANCE

The sole and midsole are developed in synergy to support the natural movement of the foot and provide excellent sure-footedness over any terrain.



OVERLAP CLOSING

Overlap Tongue Construction provides perfect wrapping and superior comfort in the arch area.



TAKE OFF SYSTEM

Revolutionary Take-Off Technology facilitates the rapid, natural rolling motion of the foot during ascents and descents by positioning the toes in a slightly raised position.



WTC SOLE

The WrapThread Combi sole offers outstanding lightness and walkability with durable cushion, thanks to an exclusive compact wrapping fit sole construction.

ALPINE GRIP

From technical mountaineering to approach shoes, all of our outsoles are exclusive to SALEWA and developed together with the Vibram[®] technical department to reach the maximum possible level of grip, durability, and comfort.

As soles are the point of contact between the athletes and the ground, we are now showing the tread design and compound choice for each of our footwear models.







01 | VIBRAM TETON

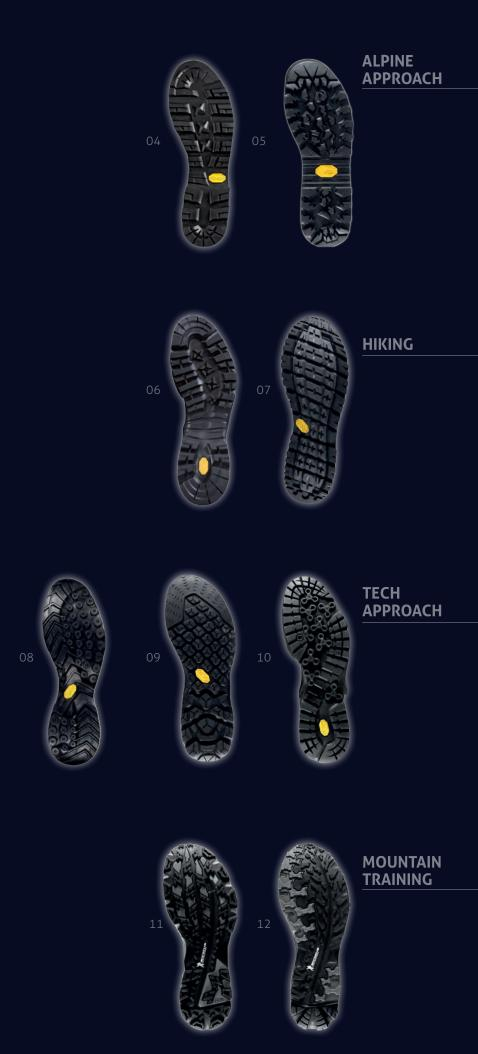
Perfect for high mountain winter and mixed conditions, offering wide grooves and strong lugs for optimal grip on mud and snow.

02 | VIBRAM WTC

Aggressive tread and a minimalistic profile provides a natural feel for optimal traction, lightness and walkability.

03 | VIBRAM MULAZ

Ideal for most mountaineering conditions, the outsoles are self-cleaning, grippy and offer traction on soil.



04 | VIBRAM MNT TRAINER Self-cleaning outsoles with deep grooves and aggressive lugs that guarantee traction on mud, snow and ferratas' ladders.

05 | VIBRAM LYNX C

Mix of aggressive lugs and grooves provide walkability and traction on via ferratas and effective downhill braking.

06 | VIBRAM SALWALL Outsoles with the necessary grip, flexibility and durability to tackle the most demanding excursions in complete safety.

07 | VIBRAM RGS

Vibram[®] RollingGait System sole combination helps optimize energy output, minimize fatigue and improve endurance.

08 | VIBRAM TECH APPROACH EVO Perfect for high mountain winter and Low profile and wide stud outsole made from the Vibram[®] sticky compound ensures grip in wet conditions and excellent edge performance.

09 | VIBRAM REPTAIL

Wide climbing area behind the toes and the Vibram[®] sticky compound ensures grip and traction over rocky, dry or wet terrain.

10 | VIBRAM SCRAMBLER Self-cleaning 3-season sole unit provides grip on all surfaces and superb elasticity and performance on wet terrain.

11 | MICHELIN[®] LITE TRAIN Aggressive sculptures and groove design combined with the MICHELIN[®] Outdoor Compound for great traction and adaptability on soft and uneven terrain.

12 | MICHELIN[®] ULTRA TRAIN

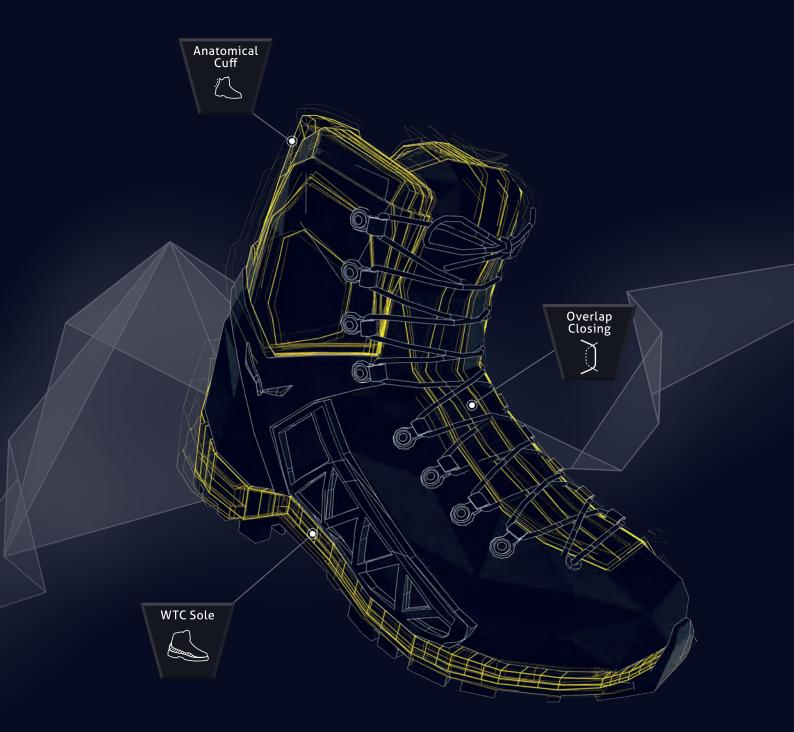
Lower grooves, small sculptures, longitudinal flex grooves, and the MICHELIN[®] Outdoor Compound provide outstanding traction and stability over hard terrain.



MOUNTAINEERING

ALPINE FIT MOUNTAINEERING

Master the most demanding passages on rock, on snow, or on icy sections.





ANATOMICAL CUFF

The Anatomical Cuff increases the ankle's rear range of motion and comfort during descents, thanks to a curved shape that follows the plantar flexion of the ankle.



OVERLAP CLOSING

Overlap Tongue Construction provides perfect wrapping and superior comfort in the arch area.



WTC SOLE

The WrapThread Combi sole offers outstanding lightness and walkability with durable cushion, thanks to an exclusive compact wrapping fit sole construction.

RAVEN 2 GTX[®] MAKES LIGHT OF TOUGH TERRAIN

The Raven 2 GTX[®] goes anywhere, quickly. It's the ultimate summer mountaineering boot – offering exceptional durability and performance, all in a lightweight construction. The crampon-compatible Vibram[®] WrapThread Combi sole offers optimal traction and surefootedness over rough terrain without compromising comfort, due to the shoe's overlapping construction and the anatomical cuff. SALEWA's 3F System, 3D Lacing and MFF+ footbed ensure that the Raven SL fits perfectly to your foot.

salewa.com





61318 MS CONDOR EVO GTX MEDIUM: 61318 WIDE: 61319



/ibrein

| RECOMMENDED USE: | |
|------------------------|---------------------|
| Mixed Mountain Terrain | \land / \land / |
| Mud/Grass | |
| Rocky/Technical Path | |
| Snow/Ice | |
| BENEFITS: | |
| Cushioning | |
| Warmth | |
| Climbing performance | |
| | |
| | |

360° full rubber rand, 2.6mm Perwanger suede leather GORE-TEX[®] Performance Comfort Stiff: Nylon + 27% Fiberglass OUTSOLE: Vibram[®] Teton 840 g 6 - 12, 13 UK WEIGHT:

NOTES:





NEW

 RRP:

WHP:

RRP:

UPPER:

LINING:

INSOLE:

SIZE:

WHP:

3511 Winter Night/Davos

RECOMMENDED USE:

Rocky/Technical Path

Climbing performance

Mud/Grass

Snow/Ice

BENEFITS:

Cushioning

Warmth

Mixed Mountain Terrain

0916 Black/Cactus

61326 MS RAVEN 2 GTX

















0933 Black/Monster

UPPER: Highly wear-resistant fabric, Microfiber, 1.6mm suede leather, 360° full rubber rand GORE-TEX[®] Performance LINING: Comfort Stiff: Nylon + 27% Fiberglass Vibram® WTC INSOLE: OUTSOLE: WEIGHT: 750 g 6 - 12, 13 UK SIZE:

NOTES:



SALEWA



8592 Mayan Blue/Papavero

61321 WS CONDOR EVO GTX MEDIUM: 61321 NARROW: 61322



Norch

| RECOMMENDED USE: | |
|------------------------|--|
| Mixed Mountain Terrain | |
| Mud/Grass | |
| Rocky/Technical Path | |
| Snow/Ice | |
| BENEFITS: | |
| Cushioning | |
| Warmth | |
| Climbing performance | |
| | |

| UPPER: |
|--------------------------------------|
| LINING: |
| INSOLE: OUTSOL WEIGHT SIZE: |
| |

NEW

 \land / \land /

 $\land / \land /$

RRP:

UPPER:

LINING:

INSOLE:

WEIGHT:

RRP:

WHP:

360° full rubber rand, 2.6mm Perwanger suede leather GORE-TEX[®] Performance Comfort Stiff: Nylon + 27% Fiberglass UTSOLE: Vibram[®] Teton 720 g 3 - 9 UK

NOTES:





61327 WS RAVEN 2 GTX

RECOMMENDED USE:

Rocky/Technical Path

Climbing performance

Mud/Grass

Snow/Ice

BENEFITS:

Cushioning

Warmth

Mixed Mountain Terrain







SALEWA

0934 Black/Pinky

WHP: NOTES: 360° full rubber rand, 1.6mm suede leather, Microfiber, Highly wear-resistant fabric GORE-TEX[®] Performance Comfort Stiff: Nylon + 27% Fiberglass Vibram® WTC OUTSOLE: 630 g 3 - 9 UK





8593 Ocean/Ringlo



61320 MS RAPACE GTX



CLEANSPOR NXT

RECOMMENDED USE: Mixed Mountain Terrain Mud/Grass Rocky/Technical Path Snow/Ice **BENEFITS:** Cushioning Warmth Climbing performance

| $\Box \Box \Box$ |
|------------------|
| |
| |
| |
| |

RRP:

UPPER:

LINING:

INSOLE:

SIZE:

WHP:

360° full rubber rand, Highly wear-resistant fabric, 1.6mm Nubuk **GORE-TEX®** Performance Comfort Stiff: Nylon + 27% Fiberglass Vibram[®] Mulaz OUTSOLE: 625 g 6 - 12, 13 UK WEIGHT:

NOTES:







4052 Pewter/Emerald

1609 Indio/Mimosa

61328 MS CROW GTX

















NEW

RRP:

UPPER:

LINING:

SIZE:

WHP:

Highly wear-resistant fabric, 1.6mm suede leather, 360° full rubber rand GORE-TEX[®] Performance Comfort Stiff: Nylon + 27% Fiberglass Vibram® Mulaz INSOLE: OUTSOLE: 615 g 6 - 12, 13 UK WEIGHT:

NOTES:







0903 Black/Yellow

Mud/Grass

Snow/Ice

BENEFITS:

Cushioning

Warmth

0935 Black/Papavero

61323 WS RAPACE GTX



ibre.

NXT



| UPPER: |
|---|
| LINING: INSOLE: OUTSOLE WEIGHT: SIZE: |
| |

RRP:

WHP:

360° full rubber rand, Highly wear-resistant fabric, 1.6mm Nubuk **GORE-TEX®** Performance Comfort Stiff: Nylon + 27% Fiberglass Vibram[®] Mulaz SOLE: 535 g 3 - 9 UK

NOTES:





Mud/Grass

Snow/Ice

BENEFITS:

Cushioning

Climbing performance

Warmth









/loreii









RRP:

UPPER:

NEW

WHP: NOTES: 360° full rubber rand, 1.6mm suede leather, Highly wear-resistant fabric GORE-TEX[®] Performance Comfort Stiff: Nylon + 27% Fiberglass Vibram® Mulaz 525 g 3 - 9 UK



SALEWA



2411 Crystal/Clementine



ALPINE APPROACH

n^e

20

ALPINE FIT ALPINE APPROACH

Conquer via ferratas as well as scree fields and rocky stretches.





ANATOMICAL CUFF

The Anatomical Cuff increases the ankle's rear range of motion and comfort during descents, thanks to a curved shape that follows the plantar flexion of the ankle.



MULTI FIT FOOTBED +

The innovative multi-layer MFF+ allows for more customization on the forefoot by using two interchangeable layers to accommodate a greater range of foot shapes and sizes.



ALPINE APPROACH SOLE

Traction, secure footing and firm support – Conquer via ferratas, scree fields and rocky stretches. Specially-made tread profile and a large surface contact area ensures firm grip and secure footing on rock and alpine terrain.

63440 MS MTN TRAINER MID L



Vibrain



| | NE | w |
|----|----|----|
| | | |
| _/ | | 70 |
| _/ | Ι | |
| |][| 70 |
| _/ | Ν | |
| | | |
| _/ | | 70 |
| | 7[| 70 |
| 1 | | |

RRP:

SIZE:







2714 Walnut/Royal Blue

63411 MS MTN TRAINER MID GTX



Norch

NXT

RECOMMENDED USE: Mixed Mountain Terrain Mud/Grass

Rocky/Technical Path Snow/Ice **BENEFITS:**

Cushioning Warmth Climbing performance

RRP:

UPPER:

LINING:

INSOLE:

SIZE:

WHP: NOTES: 360° full rubber rand, 1.6mm suede leather, Highly wearresistant fabric GORE-TEX[®] Extended Comfort Mid stiff: Nylon OUTSOLE: Vibram[®] Alpine Approach 630 g 6 - 12, 13 UK WEIGHT:









0943 Black/Indio

MAN | ALPINE APPROACH

63441 WS MTN TRAINER MID L



Vibrain



| NEW |
|-----|
| |
| |
| |

RRP

SIZE:

WHP:

| •••••• | |
|----------|--|
| UPPER: | 360° full rubber rand, 1.8mm Nubuk, Highly wear-resistant fabric |
| LINING: | Full grain leather |
| INSOLE: | Mid stiff: Nylon |
| OUTSOLE: | Vibram [®] Lynx C |
| WEIGHT: | 555 g |
| SIZE: | 3 - 9 UK |

NOTES:





63415 WS MTN TRAINER MID GTX



RECOMMENDED USE:

Mixed Mountain Terrain Mud/Grass Rocky/Technical Path Snow/Ice

BENEFITS: Cushioning Warmth Climbing performance

| $\left \right\rangle$ | 7 | Ν | \square |
|-----------------------|---|---|-----------|
| | | | |
| | | 7 | 7 |

RRP:

UPPER:

LINING:

INSOLE:

WEIGHT:

SIZE:

WHP: NOTES: 360° full rubber rand, 1.6mm suede leather, Highly wear-resistant fabric GORE-TEX[®] Extended Comfort Mid stiff: Nylon Vibram® Alpine Approach OUTSOLE: 530 g 3 - 9 UK









0620 Tarmac/Swing Green

0790 Carbon/River Blue

4053 Pewter/Ocean



SALEWA



SALEWA





29

HIKING

EW

Pic: Ulrich Grill



ALPINE FIT HIKING

Enjoy long hikes in challenging terrain.





TAKE OFF SYSTEM

Revolutionary Take-Off Technology facilitates the rapid, natural rolling motion of the foot during ascents and descents by positioning the toes in a slightly raised position.



GORE-TEX[®] SURROUND™

GORE-TEX[®] Surround[™] technology ensures ultimate climate control, allowing your feet to stay dry and cool, even below the foot sole.



VIBRAM ROLLINGAIT SYSTEM

Vibram[®] Rollingait System sole combination helps optimize energy output, minimize fatigue and improve endurance.

100% BLISTER-FREE with SALEWA's Alpine Fit.

ALP FLOW GTX AIR CONDITIONING FOR YOUR FEET

The Alp Flow GTX[®] featuring the innovative GORE-TEX[®] SURROUND[™] technology provides all mountain enthusiasts with a fully breathable and totally waterproof hiking shoe. SALEWA's own 3 Function System ensures ankle flexibility, lateral support and perfection in fit. The outstanding comfort of this shoe is finished off with ultra-soft nubuck leather and the market-leading grip of the Vibram[®] hike approach sole.

salewa.com



INGREDIENT PARTNER











RRP:

WHP-

Ballistic Mesh, Protective rand, 1.6mm Nubuk GORE-TEX® Extended Comfort GORE-TEX® Surround Midsole Vibram[®] Hike Approach 605 g 6 - 12, 13 UK

NOTES:







0682 Smoke/Yellow

5533 Basilico/Foliage





/ibreii



Rocky/Technical Path Snow/Ice

BENEFITS: Cushioning Warmth Climbing performance

| | | IL. | _//_ | | _ |
|---|---|-----|------|----|---|
| | Ν | | 7 | 70 | _ |
| | Ń | | 7 | 7/ | |
| | | | | | |
| 1 | | _ | | 7 | |
| | | | | | |
| | | | JĽ | 70 | |
| | | | | | |

RRP:

UPPER:

LINING:

WHP:

1.6–1.8mm Suede, PU coated leather rand, Stretch fabric GORE-TEX® Extended Comfort Vibram[®] Hike Approach OUTSOLE: WEIGHT: SIZE: 550 g 6 - 12, 13 UK

NOTES:





5581 Treetop/Ringlo

0766 Carbon/Ringlo

36





SPEED ASCENT NATURALLY FAST WITH NO EFFORT

Going fast on the trail means not just working hard, but working smart. SALEWA's Take-Off technology has a pre-set position for the toes and Vibram[®]'s Rollingait System offers a rocker-shaped sole for quicker and safer rolling. This gets you there faster and easier – in ultimate comfort with SALEWA's 100% BLISTER-FREE guarantee.

salewa.com





High performance rubber soles developer partner



Winner of



63425 MS SPEED ASCENT GTX



RECOMMENDED USE:

Mixed Mountain Terrain Mud/Grass Rocky/Technical Path Snow/Ice

Climbing performance

BENEFITS:

Cushioning

Ventilation





RRP:

RRP:

 UPPER:

LINING:

SIZE:

WHP:

WHP:

Breathable mesh, Highly wearresistant fabric, Microfiber suede GORE-TEX[®] Extended Comfort Vibram[®] RGS Speed Ascent OUTSOLE: 390 g 6 - 12, 13 UK

NOTES:



















0903 Black/Yellow

RECOMMENDED USE:

Rocky/Technical Path

Climbing performance

Mud/Grass

Snow/Ice

BENEFITS: Cushioning

Ventilation

Mixed Mountain Terrain



63426 MS SPEED ASCENT





















40



0794 Carbon/Flame

1622 Firebrick/Venom





Highly wear-resistant fabric, Stretchable Air Mesh, Microfiber suede Breathable mesh lining Vibram[®] RGS Speed Ascent OUTSOLE: 360 g 6 - 12, 13 UK WEIGHT:

NOTES:





3520 Winter Night/Mimosa

63428 WS SPEED ASCENT GTX



RECOMMENDED USE: Mixed Mountain Terrain Mud/Grass Rocky/Technical Path

Snow/Ice

BENEFITS:

Cushioning

Ventilation

Climbing performance





RRP:

UPPER:

WHP:

Breathable mesh, Highly wearresistant fabric, Microfiber suede GORE-TEX[®] Extended Comfort OUTSOLE: Vibram[®] RGS Speed Ascent 340 g 3 - 9 UK

NOTES:





徽 WINNER

NXT

Vibrain

ROLLINGAI




0792 Carbon/Emerald

63429 WS SPEED ASCENT



Mixed Mountain Terrain Mud/Grass Rocky/Technical Path Snow/Ice **BENEFITS:**



RRP:

UPPER:

LINING:

WEIGHT:

SIZE:

WHP:

Breathable mesh, Highly wear-resistant fabric, Microfiber suede Breathable mesh lining

NOTES:



Cushioning Ventilation Climbing performance

RECOMMENDED USE:



OUTSOLE: Vibram[®] RGS Speed Ascent 315 g 3 - 9 UK



2416 Spectrum Blue/Smoke

63443 MS HIKE ROLLER MID GTX



Take Off

Vibrain

ROLLINGAI

CLEANSPORT

RECOMMENDED USE: Mixed Mountain Terrain Mud/Grass

Snow/Ice

BENEFITS: Cushioning

Warmth

Rocky/Technical Path

Climbing performance



NEW

RRP:

SIZE:

WHP:



UPPER: 1.6mm suede leather, Stretch fabric GORE-TEX® Extended Comfort LINING: OUTSOLE: Vibram® RGS Speed Ascent 435 g 6 - 12, 13 UK WEIGHT:

NOTES:





4058 Pewter/Kamille



63444 WS HIKE ROLLER MID GTX



Take Off

Vibrains

ROLLINGAIT

NXT

RECOMMENDED USE: Mixed Mountain Terrain Mud/Grass Rocky/Technical Path

Climbing performance

Snow/Ice

BENEFITS:

Cushioning Warmth





NEW

RRP:

SIZE:

WHP:

UPPER: 1.6mm suede leather, Stretch fabric GORE-TEX® Extended Comfort LINING: OUTSOLE: Vibram[®] RGS Speed Ascent 365 g 3 - 9 UK WEIGHT:

74

NOTES:



SALEWA



4054 Pewter/Riviera

Idda



MOUNTAIN TRAINING

44



ALPINE FIT MOUNTAIN TRAINING

Train on and off the trail in a mountain environment





ADAPTIVE EYELETS

The Adaptive Eyelets work with the 3F Total System to increase the overall wrapping fit and comfort of the mid-foot..



3F TOTAL SYSTEM

The 3F Total System provides additional support to your foot by connecting the 3F System to your shoe's lacing area. This connection ensures optimal comfort, stability and increases foot control where needed.



MICHELIN[®] TECHNICAL SOLES

Lower grooves, small sculptures, longitudinal flex grooves and the MICHELIN[®] Outdoor Compound provide outstanding traction and stability over hard terrain.



MOTION GUIDANCE

The sole and midsole are developed in synergy to support the natural movement of the foot and provide excellent sure-footedness over any terrain. 3F Total System combining flexibility, anatomic support and precise mid-foot fit.

SALEM

LITE TRAIN THE LIGHTWEIGHT MOUNTAIN TRAINING SHOE

The Lite Train is designed for mountain training. Developed with MICHELIN®, the shoe strikes an ideal balance between performance, grip, durability and lightness. SALEWA's 3F Total System ensures optimal fit and foot support, while MICHELIN®'s special Outdoor Compound and aggressive outsole design ensures perfect surefootedness.

salewa.com

Performance and grip in a durable and lightweight construction.

Traction, adherence and optimised adaptability / to different terrain thanks to a specially-made / MICHELIN® technical sole.

SALEWA

Developed with MICHELIN® Technical Soles







Rocky/Technical Path Snow/Ice BENEFITS:

Mud/Grass

Ventilation Motion Guidance

RECOMMENDED USE:

Mixed Mountain Terrain



UPPER: Breathable mesh LINING: Breathable mesh lining OUTSOLE: MICHELIN[®] Lite Train 245 g 6 - 12, 13 UK WEIGHT:

NOTES:

WHP:





2717 Walnut/Carrot



0959 Black/Kamille

8592 Mayan Blue/Papavero

64408 MS ULTRA TRAIN



MICHELIN

Mud/Grass Rocky/Technical Path Snow/Ice BENEFITS: Cushioning Ventilation Motion Guidance

RECOMMENDED USE:

Mixed Mountain Terrain



NEW

RRP:

UPPER:

WHP: NOTES: Breathable mesh, Coated Fabric LINING: OUTSOLE:

Breathable mesh lining MICHELIN® Ultra Train 290 g 6 - 12, 13 UK



8624 Zion/Monster

0677 Asphalt/Black

8823 Mystical/Ringlo





0961 Black Out/Ocean

0676 Magnet/Hot Coral

| 51

MOUNTAIN TRAINING

TECH APROACH

52



ALPINE FIT TECH APPROACH

Gain easy access to challenging climbs.





EXA SHELL

The EXA Shell grid structure wraps around your upper foot, providing you with a precise fit and perfect front-foot balance. The shell also minimizes abrasion of the upper material.



MULTI FIT FOOTBED +

The innovative multi-layer MFF+ allows for more customization on the forefoot by using two interchangeable layers to accommodate a greater range of foot shapes and sizes.



VIBRAM REPTAIL SOLE WITH MEGAGRIP COMPOUND

Wide climbing area behind the toes and the Vibram[®] sticky compound ensures grip and traction over rocky, dry or wet terrain.

63445 MS FIRETAIL 3 GTX



RECOMMENDED USE: Mixed Mountain Terrain Mud/Grass Rocky/Technical Path Snow/Ice BENEFITS: Cushioning Warmth

Climbing performance

Ventilation



NEW

UPPER: LINING: OUTSOLE: WEIGHT: SIZE:

WHP:

RRP:

Breathable mesh, Coated Fabric GORE-TEX[®] Extended Comfort Vibram[®] Reptail 390 g 6 - 12, 13 UK

NOTES:





NXT

Norch

MEGAGRIP



5134 Highland Green/Dirt



0949 Black Out/Papavero

RECOMMENDED USE:

Rocky/Technical Path

Climbing performance

Mud/Grass

Snow/Ice

BENEFITS: Cushioning

Warmth

Ventilation

Mixed Mountain Terrain

NEW



SIZE:

Breathable mesh, Coated Fabric Breathable mesh lining OUTSOLE: Vibram® Reptail WEIGHT:

NOTES:

360 g 6 - 12, 13 UK





63447 MS FIRETAIL 3







8813 Mystical/Papavero

0939 Black Olive/Papavero

MAN | TECH APPROACH

63446 WS FIRETAIL 3 GTX



RECOMMENDED USE: Mixed Mountain Terrain Mud/Grass Rocky/Technical Path Snow/Ice BENEFITS: Cushioning Warmth Ventilation

Climbing performance



NEW

UPPER: LINING: OUTSOLE: WEIGHT: SIZE:

RRP:

WHP:

Breathable mesh, Coated Fabric GORE-TEX[®] Extended Comfort Vibram[®] Reptail 330 g 3 - 9 UK

NOTES:



MEGAGRIP

Norch





NOTES:



Morcins


MEGAGRIP

NXT

RECOMMENDED USE: Mixed Mountain Terrain Mud/Grass Rocky/Technical Path Snow/Ice BENEFITS:

8594 Black Out/Hot Coral

Cushioning Warmth Ventilation Climbing performance



NEW

RRP:

UPPER: Breathable mesh, Coated Fabric LINING: Breathable mesh lining OUTSOLE: Vibram® Reptail 300 g 3 - 9 UK WEIGHT:

WHP:





4056 Pewter/Pinky



8810 Mystical/Kamille

63401 MS FIRETAIL EVO MID GTX



RECOMMENDED USE: Mixed Mountain Terrain Mud/Grass Rocky/Technical Path Snow/Ice BENEFITS:

Cushioning Warmth

Ventilation



 $\square \square \square \square \square$

RRP: WHP: UPPER:

SIZE:

Aramidic/Rubber 360° Rand, Highly wear-resistant fabric GORE-TEX® Extended Comfort LINING: OUTSOLE: Vibram[®] Scrambler 460 g 6 - 12, 13 UK WEIGHT:

NOTES:









NXT



Climbing performance

0618 Smoke/Gneiss



0900 Black



7514 Copper/Carrot



63402 WS FIRETAIL EVO MID GTX



Vibrains

MEGAGRIP

NXT

RECOMMENDED USE:

Mixed Mountain Terrain Mud/Grass Rocky/Technical Path Snow/Ice BENEFITS: Cushioning Warmth



UPPER: LINING: OUTSOLE: WEIGHT: SIZE:

RRP:

Aramidic/Rubber 360° Rand, Highly wear-resistant fabric GORE-TEX® Extended Comfort Vibram[®] Scrambler 380 g 3 - 9 UK

WHP:

NOTES:





0923 Black/Gneiss

0483 Moon/Iceland



59

WILDFIRE PRO HIGH TECH APPROACH

Sometimes your hike is a climb – and sometimes your climb requires a hike. Take on either one in the new Wildfire Pro, an approach shoe built to go out – and go up.

salewa.com



High performance rubber soles developer partner

1

RIN E

 \bigcirc

25% increase in traction with VIBRAM® Megagrip sole.

2



63418 MS WILDFIRE PRO GTX

RECOMMENDED USE:

Rocky/Technical Path

Climbing performance

Mud/Grass

Snow/Ice

BENEFITS: Cushioning

Warmth

Mixed Mountain Terrain

















0945 Black Out/Yellow

RECOMMENDED USE:

WHP: NOTES:

RRP:

 \land / \land /

UPPER:

LINING:

WEIGHT:

SIZE:

Microfiber Forefoot, Exa Shell Over Injected 3D Cage, Suede GORE-TEX[®] Extended Comfort OUTSOLE: Vibram[®] Tech Approach EVO

470 g 6 - 12, 13 UK





63419 MS WILDFIRE PRO



Mixed Mountain Terrain Mud/Grass Rocky/Technical Path Snow/Ice **BENEFITS:**

Cushioning Warmth Climbing performance





Vibrem

MEGAGRIP





4044 Yellow/Smoke



 WHP:

Microfiber Forefoot, Exa Shell Over Injected 3D Cage, Suede Breathable mesh liningOutsole: Vibram[®] Tech Approach EVO 440 g 6 - 12, 13 UK

NOTES:





MAN | TECH APPROACH

63421 WS WILDFIRE PRO GTX

RECOMMENDED USE:

Rocky/Technical Path

Climbing performance

Mud/Grass

Snow/Ice

BENEFITS: Cushioning

Warmth

Mixed Mountain Terrain



















63422 WS WILDFIRE PRO



Vibreins

MEGAGRIP

NXT

RECOMMENDED USE: Mixed Mountain Terrain Mud/Grass Rocky/Technical Path Snow/Ice







RRP:

UPPER:

LINING:

WHP: NOTES:

Microfiber Forefoot, Exa Shell Over Injected 3D Cage, Suede Breathable mesh lining Vibram[®] Tech Approach EVO OUTSOLE: 380 g 3 - 9 UK





3524 Bright Acqua/Reef



WHP: NOTES:

RRP:

 \land / \land /

 UPPER:

LINING:

WEIGHT:

SIZE:

Microfiber Forefoot, Exa Shell Over Injected 3D Cage, Suede GORE-TEX[®] Extended Comfort OUTSOLE: Vibram[®] Tech Approach EVO 410 g 3 - 9 UK

63434 MS WILDFIRE S GTX











Vibrail

NXT



RECOMMENDED USE:

Rocky/Technical Path

Climbing performance

Mud/Grass

Snow/Ice

BENEFITS:

Cushioning

Ventilation

Mixed Mountain Terrain

0488 Reef/Mimosa



0924 Black/citro

SALEWA

1610 Indio/Nugget Gold



63420 MS WILDFIRE VENT



Mixed Mountain Terrain Mud/Grass Rocky/Technical Path Snow/Ice BENEFITS:

RECOMMENDED USE:

Cushioning Ventilation Climbing performance



RRP:

WHP:

RRP:

UPPER:

LINING:

OUTSOLE:

WEIGHT:

SIZE:

WHP:

3D Cage

445 g 6 - 12, 13 UK

NOTES:

Microfiber Forefoot, Ballistic Mesh, Exa Shell Over Injected

GORE-TEX[®] Extended Comfort

Vibram® Tech Approach EVO

UPPER: Microfiber Forefoot, Ballistic Mesh, Exa Shell Over Injected 3D Cage No Lining Vibram[®] Tech Approach EVO LINING: OUTSOLE: WEIGHT: 425 g 6 - 12, 13 UK SIZE:

NOTES:







5351 Cactus/Basilico



0955 Black Juta



63435 WS WILDFIRE S GTX

RECOMMENDED USE:

Rocky/Technical Path

Climbing performance

Mud/Grass

Snow/Ice

BENEFITS:

Cushioning

Ventilation

Mixed Mountain Terrain













0906 Black/Emerald

RECOMMENDED USE:

Rocky/Technical Path

Mud/Grass

Snow/Ice

Mixed Mountain Terrain

8822 Cypress/River Blue

63423 WS WILDFIRE VENT

















RRP:

RRP:

UPPER:

LINING:

OUTSOLE:

WEIGHT:

SIZE:

WHP:

3D Cage

385 g 3 - 9 UK

NOTES:

Microfiber Forefoot, Ballistic Mesh, Exa Shell Over Injected

GORE-TEX[®] Extended Comfort

Vibram[®] Tech Approach EVO

WHP:

Microfiber Forefoot, Ballistic Mesh, Exa Shell Over Injected 3D Cage No Lining Vibram® Tech Approach EVO 360 g 3 - 9 UK

NOTES:







0336 River Blue/Clementine

ALPINE LIFE

SALEMA



ALPINE FIT ALPINE LIFE

Outdoor-inspired urban lifestyle.





GORE-TEX[®] SURROUND™

GORE-TEX[®] Surround[™] technology ensures ultimate climate control, allowing your feet to stay dry and cool, even below the foot sole.





0957 Black/Grey

8585 Washed Denim/Fuchsia









ΝΧΤ

Cushioning Warmth Climbing performance

Rocky/Technical Path

Snow/Ice **BENEFITS:**



WEIGHT:

SIZE:

Internal waterproof/breathable membrane SALEWA Tech Approach Junior 215 g 26 - 40 FR (no half sizes)





5589 Treetop/Tirol

8620 Wetland/Carrot



0903 Black/Yellow

5315 Cactus/Red

4045 Myrtle/Cactus

ALPINE SOCKS

SILEWA

76



68072 EXPEDITION WARM SOCKS

NEW

RRP

WHP-



BENEFITS: Soft Compression, Far-InfraRed rays reflection, Cushion, Heel stabilization, Warmth, Breathability

PRODUCT FEATURES:

- Extreme insulation thanks to the Far-InfraRed rays reflection given by the innovative EMANA® yarn
 Heel stabilization thanks to the 3F wrapping construction
- Warmth and lightness thanks to the Extra-Fine Merino Wool

- Merino wool true - Polypropylene - Polyamide - Flastane

Soft Compression

35-37 - 47-49

90 g

- Cushioning and ventilation under the foot planum, thanks to the padded sole with air channels



0970 Black/Pewter

5582 Treetop/Papavero

WHP: NOTES

RRP

FIT:

SIZE:

WEIGHT:

Therworcoot

BENEFITS: Quick-drying, Bodymapping, Soft, Warmth, Breathability

PRODUCT FEATURES:

COMPOSITION:

FIT:

SIZE: WEIGHT:

68056 ALL MOUNTAIN SOCKS

COMPOSITION:

- 100% Blister-Free³ - Technical THERMOCOOL® and Merino wool fabrics: insulation and
- temperature regulation with a natural feel on the skin
- Footbed of polyypropylene French Terry: cushioning and quick drying to ease the burden on feet
- Comfort cuff: The sock doesn't slip or constrict circulation

- Elastane 2 % - Polyamide 19 % - Polypropylene 25 % - Wool 20 % - Polyester 24 % - Acrylic 10 % Regular

35-37 - 47-49

115 g

68058 SKI WARM WOOL PERFORMANCE SK

- Shin cushioning of wool to protect from friction of higher-cut mountain boots



0621 grey melange/8560

0801 antracite/4800

WHP: NOTES:





RRP BENEFITS: Quick-drying, Bodymapping, Cushion, Warmth, Breathability



PRODUCT FEATURES:

- Alpine Fit through specific construction and functional use of yarn and structures
- Technical THERMOCOOL® and Merino wool fabrics: insulation and
- temperature regulation with a natural feel on the skin
- Shin cushioning of wool to protect from friction of higher-cut mountain boots
- Seamless ventilating inserts at the instep and footbed: Cool, fresh feet even after long wear
- Net pattern on the shin: enhancing breathability without loosing comfort
- Footbed of polyypropylene French Terry: cushioning and quick drying to ease the burden on feet
- Comfort cuff: The sock doesn't slip or constrict circulation

| COMPOSITION: | - Elastane - Merino wool true - Polyamide - Polyester - Polypropylene - Wool - Acrylic |
|--------------|--|
| FIT: | Regular |
| SIZE: | 35-37 - 47-49 |
| WEIGHT: | 92 g |



0801 antracite/5960

68059 SKI TOURING WOOL SOCKS

BENEFITS: Quick-drying, Bodymapping, Cushion, Warmth, Breathability

RRP

RRP

WHP

NOTES

WHP-

NOTES

PRODUCT FEATURES:

- Alpine Fit through specific construction and functional use of yarn and structures
- High percentage of merino wool: breathable, insulating, and a natural feel on the skin
- Footbed of polyypropylene French Terry: cushioning and quick drying to ease the burden on feet
- Comfort cuff: The sock doesn't slip or constrict circulation
- Net pattern on the shin: enhancing breathability without loosing comfort

| COMPOSITION: | - Elastane |
|--------------|-----------------------------------|
| | - Merino wool true |
| | - Polyamide |
| | Polypropylene |
| | - Acrylic |
| FIT: | Regular |
| SIZE: | 35-37 - 47-49 |
| WEIGHT: | 76 g |

68064 TREK BALANCE KNEE SOCKS

NANO GLIDE Thereo Coot

PRODUCT FEATURES:

- 100% Blister-Free*
- THERMOCOOL® content for a balanced foot climate.

BENEFITS: Quick-drying, Bodymapping, Cushion, Breathability

- Footbed of polyypropylene French Terry: cushioning and quick drying to ease the burden on feet
- Open mesh instep area for ultimate ventilation

- Elastane 2 % - Polyamide 37 % - Polypropylene 11 % - Wool 15 % - Polyester 35 % Regular 35-37 - 47-49

89 g (Unisex/L)

- Shin cushioning: to protect from friction of higher-cut mountain boots
- Comfort cuff: The sock doesn't slip or constrict circulation
- NANO GLIDE® yarn: high-tech to reduce abrasion and to wick moisture



0801 antracite/5960

68063 TREK BALANCE SOCKS

COMPOSITION:

FIT: SIZE: WEIGHT:

NANO GLIDE There's Cool

PRODUCT FEATURES:

- 100% Blister-Free* - THERMOCOOL[®] content for a balanced foot climate.
- Footbed of polyypropylene French Terry: cushioning and quick drying to ease the burden on feet
- NANO GLIDE® yarn: high-tech to reduce abrasion and to wick moisture
- Open mesh instep area for ultimate ventilation
- Shin cushioning: to protect from friction of higher-cut mountain boots
- Comfort cuff: The sock doesn't slip or constrict circulation

BENEFITS: Quick-drying, Bodymapping, Cushion, Breathability

COMPOSITION:

FIT: SI7E:

WEIGHT:

- Elastane 2 % - Polyamide 56 % - Polypropylene 14 % - Polyester 28 % Regular 35-37 - 47-49 65 g (Unisex/L)

3851 navy/8490

0621 grey melange/2080

NOTES:

WHP:

RRP



0801 antracite/4800

3851 navy/8490

0621 grey melange/2080

179

ALPINE SOCKS

68071 TREKKING VENT SOCKS

NEW

RRP

WHP-

BENEFITS: Quick-drying, Bodymapping, Cushion, Heel stabilization, Dryarn Ventilation, Breathability

PRODUCT FEATURES:

- Heel stabilization thanks to the 3F wrapping construction
- Ventilated construction on the sole of the foot
- Open mesh instep area for ultimate ventilation
 Polypropylene reinforcements at the toes and heels for more breathability, quicker-drying ability, and less chance of blisters.

| - Polypropylene - Polyamide - Elastane Regular 35-37 - 47-49 | - Tor | |
|--|--------------------|--------------------|
| 40 g | 0933 Black/Monster | 4058 Pewter/Orange |

RRP

WHP:

NOTES:

68061 APPROACH NO SHOW SOCKS

cotton

BENEFITS: Quick-drying, Bodymapping, Ventilation, Breathability

PRODUCT FEATURES:

COMPOSITION:

FIT: SIZE: WEIGHT:

- Seamless ventilating inserts at the instep and footbed: Cool, fresh feet even after long wear - Instep of DRIRELEASE®COTTON: breathable and quick drying, with the
- Footbed of POLYPROPYLENE: breathable and quick drying to ease the
- burden on feet even on the hottest days
- Wrap-around upper for a 100% blister-free fit



0901 black/2450

0801 antracite/4800

WHP: NOTES:

RRP:



0901 black/2450

0741 sleet/8560

0801 antracite/4800

| COMPOSITION: | - Cotton 4 % |
|--------------|--|
| | - Elastane 2 % |
| | - Polyamide 41 % |
| | Polypropylene 33 % |
| | - Polyester 20 %Fit:Athletic Fit |
| SIZE: | 35-37 - 47-49 |
| WEIGHT: | 29 g |

68062 APPROACH PERFORMANCE SOCKS

29 g

cotton

PRODUCT FEATURES:

- Seamless ventilating inserts at the instep and footbed: Cool, fresh feet

BENEFITS: Quick-drying, Bodymapping, Ventilation, Breathability

- even after long wear
- Instep of DRIRELEASE®COTTON: breathable and quick drying, with the naturally comfortable feel of cotton
- Footbed of POLYPROPYLENE: breathable and quick drying to ease the burden on feet even on the hottest days
- Wrap-around upper for a 100% blister-free fit

COMPOSITION:

FIT: SI7E:

WEIGHT:

ALPINE SOCKS

- Cotton 4 % - Elastane 2 % - Polyamide 37 % - Polypropylene 22 % - Polvester 24 % Athletic Fit 35-37 - 47-49 35 g





68073 COMP TRAINING SOCKS

NEW

NEW

NEW

RRP

RRP:

WHP:

NOTES

RRP



BENEFITS: Quick-drying, Bodymapping, Soft Compression, Cushion, Heel stabilization, Ventilation, Breathability

PRODUCT FEATURES:

- Lower muscle effort thanks to the Soft Compression construction
- Heel stabilization thanks to the 3F wrapping construction
- Open mesh instep area for ultimate ventilation
 Padded area to protect the Achille's Tendon



COMPOSITION: - Polypropylene - Polyamide - Flastane FIT: Soft Compression SIZE: 35-37 - 47-49 WEIGHT: 75 g

68074 ULTRA TRAINING SOCKS

MICROLON

BENEFITS: Quick-drying, Bodymapping, Cushion, Heel stabilization, Ventilation, Breathability, Stretch

PRODUCT FEATURES:

- Heel stabilization thanks to the 3F wrapping construction
- Cushioning and ventilation under the foot planum, thanks to the
- padded sole with air channels Open mesh instep area for ultimate ventilation
- Padded area to protect the Achille's Tendon

- Elastane



- Polyamide - Polypropylene Athletic Fit FIT: 35-37 - 47-49 SIZE: WEIGHT: 34 g

68075 LITE TRAINING SOCKS

COMPOSITION:

Dryarn

BENEFITS: Quick-drying, Heel stabilization, Ventilation, Breathability, Stretch

PRODUCT FEATURES:

- Heel stabilization thanks to the 3F wrapping construction
- Open mesh instep area for ultimate ventilation
 Padded area to protect the Achille's Tendon



0111 White/Black



COMPOSITION: FIT:

SI7E: WEIGHT: - Elastane - Polyamide - Polypropylene Athletic Fit 35-37 - 47-49 28 g

81

WHP:

NOTES:

RRP

RRP

WHP:

BENEFITS: Quick-drying, Bodymapping, Soft, Cushion, Warmth, Breathability

PRODUCT FEATURES:

- High percentage of merino wool: breathable, insulating, and a natural feel on the skin

- Polypropylene reinforcements at the toes and heels for more breathability, quicker-drying ability, and less chance of blisters.
 Footbed of wool French Terry: cushioning and insulating all day long



0801 antracite/4800

NOTES

0621 grey melange

68068 TRAVEL LIGHT ANKLE SOCKS

BENEFITS: Quick-drying, Bodymapping, Breathability

- Elastane 2 % - Polyamide 59 %

Regular 35-37 - 47-49

54 g

- Polypropylene 15 % - Wool 24 %

PRODUCT FEATURES:

COMPOSITION:

FIT:

SIZE: WEIGHT:

- High percentage of merino wool: breathable, insulating, and a natural
- feel on the skin - Seamless, ventilating inserts at the instep: Cool, fresh feet even when temperatures go up

| COMPOSITION: | - Elastane 2 % - Polyamide 55 % - Wool 43 % |
|--------------|---|
| FIT: | Regular |
| SIZE: | 35-37 - 47-49 |
| WEIGHT: | 37 g |

68067 TRAVEL NO SHOW SOCKS

cotton

BENEFITS: Quick-drying, Bodymapping, Ventilation, Breathability

PRODUCT FEATURES:

- Seamless, ventilating inserts at the instep: Cool, fresh feet even when
- temperatures go up Instep of DRIRELEASE®COTTON: breathable and quick drying, with the naturally comfortable feel of cotton
- Reinforced and cushioning upper and toes: 100% blister free even on long hikes

| COM | IPOS | ITION: |
|-----|------|--------|
| | | |

FIT: SI7E: WEIGHT: - Cotton 9 % - Elastane 2 % - Polyamide 39 % - Polyester 50 % Regular 35-37 - 47-49 31 g



0801 antracite/4800

7341 tarmac/2070

WHP: NOTES:

RRP



82

RRP

RRP

WHP:

BENEFITS: Quick-drying, Bodymapping, Soft, Breathability

PRODUCT FEATURES:

- High percentage of merino wool: breathable, insulating, and a natural
- feel on the skin - Reinforced and cushioning upper and toes: 100% blister free even on long hikes
- Footbed of POLYPROPYLENE: breathable and quick drying to ease the burden on feet even on the hottest days

| 3851 navy stripes | 1731 indio stripes | 5881 army stripes |
|-------------------|--------------------|-------------------|

NOTES:

68066 KIDS TREK BALANCE SOCKS

COMPOSITION:

FIT:

SIZE: WEIGHT:

NANO GLIDE There's Cool

PRODUCT FEATURES:

COMPOSITION:

FIT: SIZE: WEIGHT:

- 100% Blister-Free*
- THERMOCOOL[®] content for a balanced foot climate.
 Footbed of polyypropylene French Terry: cushioning and quick drying

BENEFITS: Quick-drying, Bodymapping, Cushion, Breathability

- Elastane 2 % - Polyamide 45 % - Polypropylene 14 % - Wool 39 %

Regular 26-28 - 32-34

35 g

- to ease the burden on feet Open mesh instep area for ultimate ventilation

- Elastane 2 % - Polyamide 56 % - Polypropylene 14 % - Polyester 28 % Regular 26-28 - 32-34 55 g (Unisex/L)

- Shin cushioning: to protect from friction of higher-cut mountain boots
- Comfort cuff: The sock doesn't slip or constrict circulation - NANO GLIDE® yarn: high-tech to reduce abrasion and to wick moisture

0801 antracite/4800

3851 navy/8490

ALPINE SOCKS

| 1.1 |
|-----|
| |

83

SALEWA ALPINE SOCKS SIZING CONVERSION CHART: ADULTS

| PACKAGING CODE | EU (order size) | UK | MONDOPOINT | US MEN | US WOMEN |
|----------------|-----------------|-----------|------------|-----------|----------|
| S | 35-37 | 3-4.5 | 22.0-23.5 | 4-5.5 | W 5-6.5 |
| М | 38-40 | 5-6.5 | 24.0-25.5 | 6-7.5 | W 7-8.5 |
| L | 41-43 | 7-9 | 26.0-28.0 | 8-10 | W 9-11 |
| XL | 44-46 | 9.5-11 | 28.5-30.0 | 10.5-12 | |
| 2XL | 47-49 | 11.5-13.5 | 30.5-32.5 | 12.5-14.5 | |

SALEWA ALPINE SOCKS SIZING CONVERSION CHART: KIDS

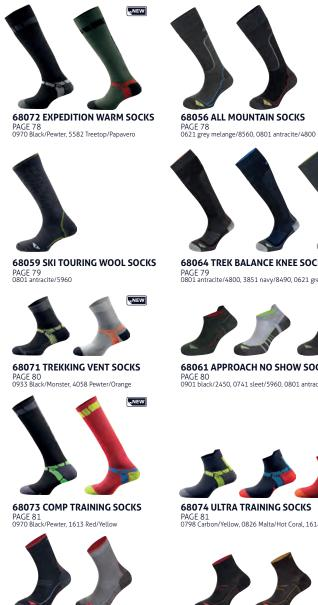
| PACKAGING CODE | EU (order size) | UK | US KIDS |
|----------------|-----------------|---------|---------|
| Kids' S | 26-28 | 8.5-10 | 9.5-11 |
| Kids' M | 29-31 | 11-12.5 | 12-13.5 |
| Kids' L | 32-34 | 13-2 | 1-2.5 |

CONVERSION CHART: MEN/WOMEN

| UK | EU | US Men | US Lady | MONDO- POINT |
|-------------------|--------------------|-------------|-------------------|-----------------|
| 3 | 35 | 4 | 5 | 22.0 |
| 31⁄2 | 36 | 4 ½ | 5 ½ | 22.5 |
| 4 | 36 ½ | 5 | 6 | 23.0 |
| 4 ¹ /2 | 37 | 5 ½ | 6 1 ⁄2 | 23.5 |
| 5 | 38 | 6 | 7 | 24.0 |
| 5 ½ | 38 ½ | 6 ½ | 7 1⁄2 | 24.5 |
| 6 | 39 | 7 | 8 | 25.0 |
| 6 ½ | 40 | 7 ½ | 8 1 ⁄2 | 25.5 |
| 7 | 40 1/2 | 8 | 9 | 26.0 |
| 7 1⁄2 | 41 | 8 ½ | 9 ½ | 26.5 |
| 8 | 42 | 9 | 10 | 27.0 |
| 8 ½ | 42 ½ | 9 ½ | 10 ½ | 27.5 |
| 9 | 43 | 10 | 11 | 28.0 |
| 9 ½ | 44 | 10 ½ | 11 ½ | 28.5 |
| 10 | 44 ¹ /2 | 11 | | 29.0 |
| 10 ½ | 45 | 11 ½ | | 29.5 |
| 11 | 46 | 12 | | 30.0 |
| 11 ½ | 46 ½ | 12 ½ | | 30.5 |
| 12 | 47 | 13 | | 31.0 |
| 12 ½ | 48 | 13 ½ | | 31.5 |
| 13 | 48 ½ | 14 | | 32.0 |
| 13 ½ | 49 | 14 ½ | | 32.5 |
| 14 | 50 | 15 | Yer | 33.0 |

CONVERSION CHART: JUNIOR

| EUR | UK | US | MONDO- POINT |
|-------------|-------------|-------------|-----------------|
| 26 | 8 ½ | 9 ½ | 16.0 |
| 27 | 9 | 10 | 17.0 |
| 28 | 10 | 11 | 17.5 |
| 29 | 11 | 12 | 18.5 |
| 30 | 11 ½ | 12 ½ | 19.0 |
| 31 | 12 ½ | 13 ½ | 20.0 |
| 32 | 13 | 1 | 20.5 |
| 33 | 1 | 2 | 21.0 |
| 34 | 1 1⁄2 | 2 1/2 | 21.5 |
| 35 | 2 1⁄2 | 3 ½ | 22.0 |
| 36 | 3 1⁄2 | 4 1/2 | 22.5 |
| 37 | 4 | 5 | 23.0 |
| 38 | 5 | 6 | 24.0 |
| 39 | 6 | 7 | 24.5 |
| 40 | 6 ½ | 7 ½ | 25.5 |
| | | | |
| | | | |
| and weather | | | |
| | | | |



68069 TRAVEL WARM MERINO SOCKS PAGE 82 0801 antracite/4800, 0621 grey melange



68070 KIDS OUTDOOR SOCKS PAGE 83 3851 navy stripes, 1731 indio stripes, 5881 army stripes



68068 TRAVEL LIGHT ANKLE SOCKS PAGE 82 0801 antracite/4800, 7341 tarmac/2070



68066 KIDS TREK BALANCE SOCKS PAGE 83 0801 antracite/4800, 3851 navy/8490



68058 SKI WARM WOOL PERFORMANCE SK PAGE 78 0801 antracite/5960



68064 TREK BALANCE KNEE SOCKS PAGE 79 0801 antracite/4800, 3851 navy/8490, 0621 grey melange/2080



68061 APPROACH NO SHOW SOCKS PAGE 80 0901 black/2450, 0741 sleet/5960, 0801 antracite/4800



68063 TREK BALANCE SOCKS PAGE 79 0801 antracite/4800, 3851 navy/8490, 0621 grey melange/2080



68062 APPROACH PERFORMANCE SOCKS PAGE 80 0901 black/2450, 0741 sleet/8560, 0801 antracite/4800



68075 LITE TRAINING SOCKS PAGE 81 0111 White/Black, 0797 Carbon/Pinky, 5520 Green, 0903 Black/Yellow



68067 TRAVEL NO SHOW SOCKS PAGE 82 0801 antracite/4800



64404 JR ALP PLAYER MID GTX PAGE 74 2412 Crystal/Citro, 6120 Pinky/White, 8640 Winter Night/Ringlo



64005 JR WILDFIRE WP PAGE 75 0794 Carbon/Flame, 5160 Citro, 3511 Winter Night/Davos



PAGE 74 8620 Wetland/Carrot, 5589 Treetop/Tirol



64402 JR SWIFT PAGE 75 0903 Black/Yellow, 4045 Myrtle/Cactus, 5315 Cactus/Red









61323 WS RAPACE GTX PAGE 21 2411 Crystal/Clementine



63441 WS MTN TRAINER MID L PAGE 27 4053 Pewter/Ocean



63442 WS MTN TRAINER L PAGE 29 4054 Pewter/Riviera



63427 WS ALP FLOW MID GTX PAGE 27 8457 Venom/Bright Acqua, 0793 Charcoal/Indio



63428 WS SPEED ASCENT GTX PAGE 41 0792 Carbon/Emerald



61327 WS RAVEN 2 GTX

8593 Ocean/Ringlo, 0934 Black/Pinky



61329 WS CROW GTX PAGE 21 0938 Black/Hot Coral







PAGE 27 0790 Carbon/River Blue , 0620 Tarmac/Swing Green PAGE 29 8455 Venom/Tigerlilly , 0787 Carbon/Pagoda

63417 WS MTN TRAINER PAGE 29 3522 Bright Acqua/Mimosa, 7553 Bungee Cord/Mimosa



PAGE 37 8619 Washed Denim/Carrot, 0969 Black Out/Agata







64407 WS LITE TRAIN PAGE 51 1666 Hot Coral/Citro, 0934 Black/Pinky



63448 WS FIRETAIL 3 63446 WS FIRETAIL 3 GTX PAGE 57 0679 Smoke/Iowa, 8594 Black Out/Hot Coral PAGE 57 8810 Mystical/Kamille, 4056 Pewter/Pinky



63421 WS WILDFIRE PRO GTX PAGE 63 0791 Carbon/Assenzio



63435 WS WILDFIRE S GTX PAGE 65 8822 Cypress/River Blue, 0906 Black/Emerald



63437 WS ALPINE TRIP GTX PAGE 71 5280 Bamboo/Pinky



64409 WS ULTRA TRAIN





63402 WS FIRETAIL EVO MID GTX PAGE 59 0483 Moon/Iceland, 0923 Black/Gneiss







63423 WS WILDFIRE VENT r AGE 00 0336 River Blue/Clementine, 0791 Carbon/ Assenzio, 0955 Black Juta



NEW

63450 WS ALPINE ROAD 63320 WS RAMBLE GTX PAGE 71 PAGE 71 5290 Bamboo/Willow Green, 8613 Pixie/Siberia 8585 Washed Denim/Fuchsia, 0957 Black/Grey HEADQUARTER Export Ober Alp SPA-AG / +39 0471242650 international@salewa.com

COMPANIES Asia/Pacific SALEWA Asia Limited / +85 223020489 asia@salewa.com Austria Oberalp Austria GmbH / +43 66212700 info@salewa.at Czech/Slovakia SALEWA Czech & Slovakia s.r.o / +42 0733113210 France SALEWA France / +33 476525959 bureau@salewa.fr Germany Oberalp Deutschland GmbH / +49 89909931 info@salewa.de Italy Ober Alp SPA-AG / +39 0471242600 info@salewa.it Poland SALEWA Polska Sp. Z.o.o / +48 126309018 polska@salewa.com Spain SALEWA Ibèrica S.L / +34 937205262 office.spain@salewa.com Switzerland SALEWA Sport AG / +41 713350930 info@salewa.ch Wild Country Ltd / +44 1298871010 info@wildcountry.co.uk

USA/Canada SALEWA North America / +13 034440446 info@salewa.us SALEWA JAPAN KK Phone: +81-3-4520-5505 FAX: +81 345205510

AGENTS

Benelux Fa-project info@fa-concept.be +32-3-213-0470 Slovenia/Former Yugoslavia Euro Sport trade D.O.O Tomaž Komac S.p / +38631602384 tomaz.komac@salewa.si

DISTRIBUTORS Chile Comercial Best Hike/ +56-2-3357569 ventas@volkanica.cl Colombia GRUPO ADVENTURE SPORT S.A.S / +5744480009 adrian.celis@gruposport.com Greece Polo SA / +30 2109428200 info@polo.gr Israel Go Nature / +97 2505210529 info@gonature.co.il Iran Castello Nero / +97 143296122 info@mahestansport.com Korea Mayday Co. Ltd / +82 226459465 salewa@salewa.co.kr Kyrgyzstan Sport Expert, LLC / +99 6312694948 sportexpertkg@yandex.ru Lebanon The Shops SAL / +96 19211461 salewa@rgsal.com Mexico ALTRE COMERCIAL, SA DE CV / +52 33 36302291 New Zeland Bobo Products Ltd / +64 33179096 salewa@bobo.co.nz Norway 7Blåner / +47 72423100 post@7blaner.no Russia SC Kant / +74 993174800 sckant@kant.ru Ukraine Gorgany Com Ltd / +38 0667623287 wholesale@gorgany.com Peru & Ecuador Peruvian Sporting Good S.A.C/ +51 16170180 Claudia.huerta@pe.aseyco.com Portugal Altitude Jogos de Aventura LDA / +351 218435580 info@altitude-pro.com Action Photos: hansiheckmair.com Claudia Ziegler Markus Berger

Product Photos: Fabio Dell'Oglio Graphic: www.imprexa.com

Errors and omissions reserved. Technical upgrades or changes reserved. All rights reserved.



PAGE 51 0676 Magnet/Hot Coral, 8588 Colony Blue/Absinthe, 0961 Black Out/Ocean







INGREDIENT PARTNER



